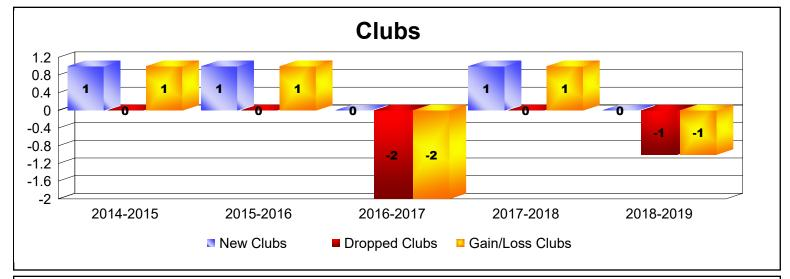
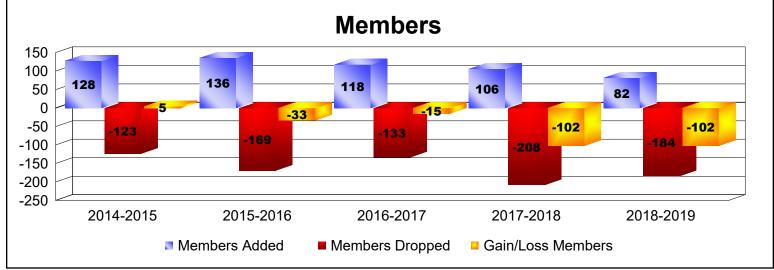
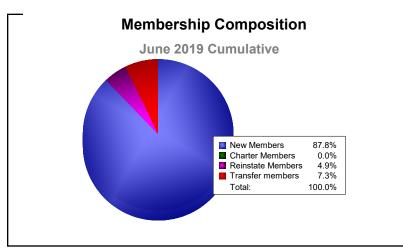
District 107 D

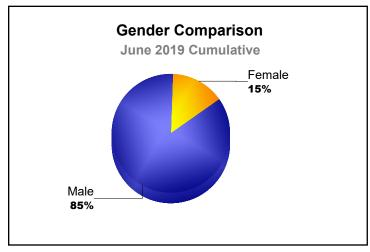
As of June 2019 Cumulative

Year	New Clubs	Dropped Clubs	Gain/ Loss Clubs	New Members	Charter Members	Reinstate Members	Transfer Members	Total Member Added	Total Members Dropped	Gain/ Loss Members
2014-2015	1	0	1	104	22	0	2	128	-123	5
2015-2016	1	0	1	83	33	3	17	136	-169	-33
2016-2017	0	-2	-2	111	0	0	7	118	-133	-15
2017-2018	1	0	1	65	23	1	17	106	-208	-102
2018-2019	0	-1	-1	72	0	4	6	82	-184	-102
Average	1	-1	0	87	16	2	10	114	-163	-49









MBR0065 Page 1 of 1 10/23/2019 1:29:17PM